# CONTROL CONTROL

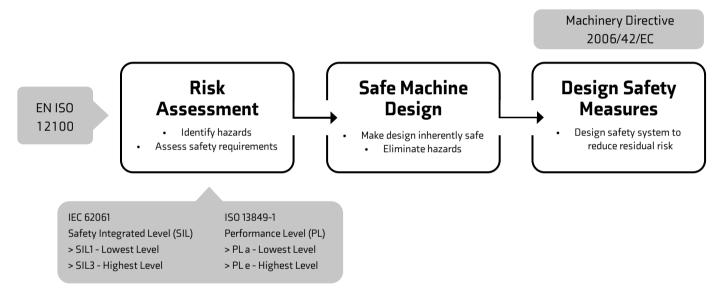
PROTECTED FROM ALL ANGLES INTEGRATED SAFETY

### **DRIVE OBSESSED**

# SAFER MACHINES WITH

### WHAT IS FUNCTIONAL SAFETY?

Functional Safety entails the detection of a potentially dangerous condition resulting in the activation of a protective or corrective device or mechanism to prevent hazardous events arising or providing mitigation to reduce the consequence of the hazardous event.



In the design of a machine, a risk assessment must be performed and then updated regularly.

As far as possible, the machine should be designed to be inherently safe, so that hazards are eliminated from the basic design. However, in most cases some risks remain at an unacceptable level and must be actively reduced using suitable control measures.

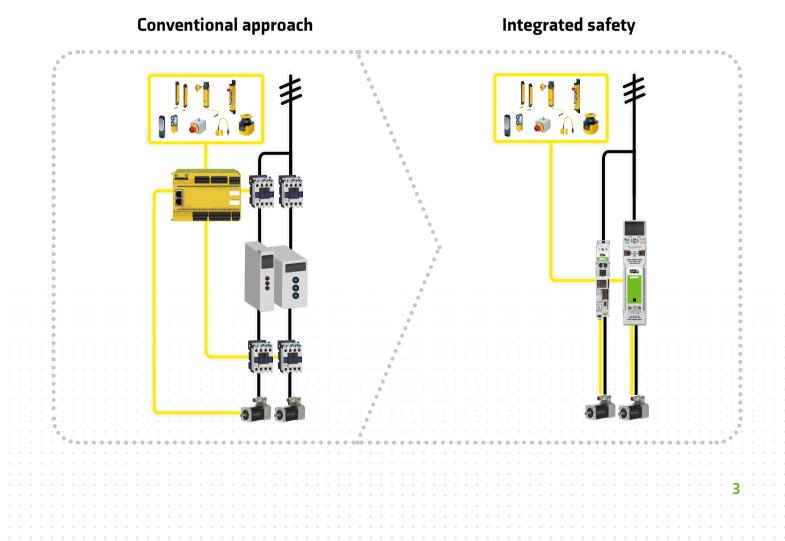


# **INTEGRATED SAFETY**

## WHY INTEGRATED SAFETY?

The integration of motion safety functions in the drive supports a decentralized approach to the machine's functional safety that brings many benefits:

- Reduced complexity and therefore design time
- Reduced wiring and consequential costs
- Ease of commissioning
- Speed of actuation, due to close-coupling of safety functions and the drive



## INTEGRATED SAFETY THE NEW PARADIGN OF SYSTEM DESIGN

Modern industrial processes face a three-fold challenge: the constant demand for increased machine throughput, matched by a parallel need to reduce complexity and points of failure, all the while ensuring the health and safety of human operators and allowing them interaction with the running process.

Modernizing system design, replacing traditional electromechanical safety components with the capabilities of the latest generation of variable speed drives, is the new standard across industries to increase efficiency and availability.

Unidrive and Digitax offer integrated dual Safe Torque Off (STO) inputs, certified to SIL3 / PLe, providing an elegant and more reliable solution over traditional motor contactors.

The MiS210 and MiS250 safety options extend the built-in STO with the ability to safely monitor and/or restrict the scope of motion. Supporting both wired and safety fieldbus connections, they offer maximum flexibility in the safety system architecture.



#### WWW.CONTROLTECHNIQUES.COM



• • • • **•** • • • • • • • • •







## Simple, cost-effective & functional

The conventional approach to functional safety relies on an external safety controller, electromechanical components to disconnect the drive from the motor and often additional sensors to monitor speed or position.

#### Integrated safety can dramatically reduce the cost and design time.

Onboard STO safely switches off torque to the motor negating the need for external contactors.

The addition of an MiS210 or MiS250 Safety option enables complex safe motion monitoring directly on the drive using the existing motor encoder.

While many applications can be completely solved with a drive-based distributed architecture, when an external safety PLC is required, drive integration is easily achieved using network safety protocols.



### **Performance without compromises**

When protecting people and equipment from hazards, timeliness is of the essence.

Integrated safety offers faster reaction times, due to the close-coupling of safety functions and the drive.

Support of the SafeEnDat protocol enables the use of functional safety certified encoders, with the ability to reach SIL3 / PLe with a single motor-mounted encoder.

All of our integrated safety functions are externally certified to control category SIL 3 or PLe (Performance Level e).



### **Flexible safety solutions**

With an integrated safety solution from Control Techniques you always enjoy **maximum flexibility**, be it in the functional design or the choice of components and protocols to integrate.

The MiS210 and MiS250 options support several encoder protocols on up to 4 different channels wired to the drive or directly to the module. Onboard Motion Safety Functions support multiple instances and safe logic blocks are also available to allow implementation of complex safety chains.

Control and monitoring of the functions, as well as transfer of safe position and speed values are available over the main safety fieldbuses: CIP Safety over EtherNet/IP and FSoE over EtherCAT.

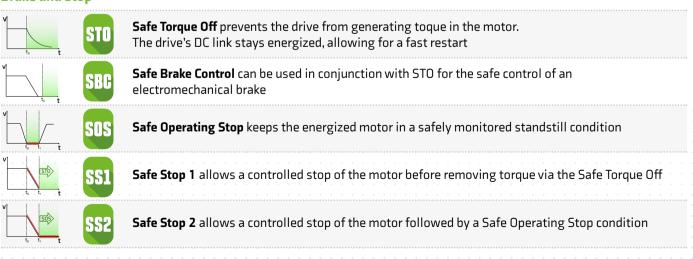


## REDUCE DOWNTIME WITH MOTION SAFETY

When human intervention is required to carry out inspection and repair or simply during production, it is essential to protect personnel from interaction with dangerous moving parts.


A comprehensive selection of Motion Safety Functions offers the flexibility to provide maximum protection while minimizing the impact on machine availability.

#### Brake and stop





#### **Speed and acceleration monitoring**



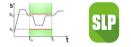
**Safe Speed Monitor** provides a safe signal to indicate the motor is operating below a specified speed limit

Safely Limited Speed safely monitors the motor speed to keep it within a specified limit

**Safely Limited Acceleration** safely monitors the motor acceleration to keep it within a specified limit

Safe Direction safely monitors the motion direction

#### **Position monitoring**



**Safely Limited Position** monitors the absolute position of the motor to prevent it from moving outside of the specified range

#### **Network safety**



**Safe Value Transfer** safe position and speed value transfer over safety fieldbus for further processing by safety controller

9

#### **Additional functions**

	<b>STHC3 – Safe Two-Handed Control</b> safely monitors the simultaneous application of two push-buttons
SES	Safe Emergency Stop safe monitoring of an emergency stop button
• • • • • • • • • • • • • •	

5

. . .

## NETWORK SAFETY MORE SAFETY WITH LESS WIRING

Activate and monitor all motion safety functions over fieldbus for minimum wiring and maximum flexibility.

The black channel principle allows safety data to travel alongside standard, non-safety-relevant information on the same Ethernet medium.

This means that even complex safety configurations can be implemented with minimal wiring and without changes to the existing network topology.

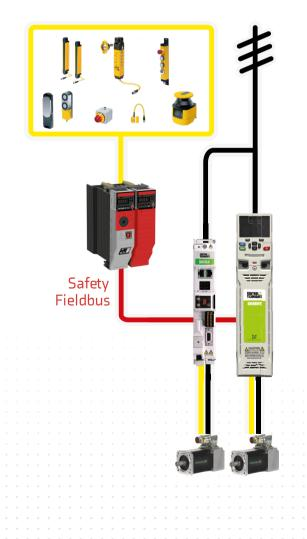
MiS210 and MiS250 safety options support the following main industry standards for easy integration in any automation architecture.

- CIP-Safety on EtherNet/IP
- Safety over EtherCAT (FSoE)



For extra flexibility, safe position and speed values can be transferred to an external controller for further processing.

Support for the Safe EnDat protocol means that the maximum safety integrity level can be achieved without the need for extra wiring and additional feedback devices.



## CONFIGURING SAFETY WE MAKE IT QUICK AND EASY

Our free Connect PC tool is your hub for commissioning, optimizing and monitoring drive and system performance. Its development draws from our extensive user research, using human-centred design principles to provide a superior user experience.

Integrated safety is easily configured within Connect via the drives built-in communication port.

- Dedicated dashboard for quick access all safety-related tasks
- Simply add the functions you need and follow the guided screens for easyparameterization - no code writing is needed
- Safety application test mode with enhanced diagnostics
- Automatic Sign-Off report generation to streamline the validation process

The first the second se	
	 Nan Karaga
-	in myset in my

#### Diagnostics? There's an app for that



#### Diagnostic Tool

The Diagnostic Tool App is a fast and simple tool,which allows users to quickly resolve any error codes that the drive may show.



\*For Microsoft users, this mobile app operates with Windows 10 only.



#### Drive set-up

Quickly find everything you need for quick and easy installation of your drives. Visit: www.drive-setup.com



Access a series of training videos, available on YouTube, visit: www.youtube.com/controltechniques

# **SPECIFICATION**

All Unidrive and Digitax drives offer onboard STO as standard.

The MiS210 and MiS250 safety option modules extend the built-in STO with the ability to safely monitor and/or restrict the scope of motion.

#### **Safety Option Module**



Unidrive M



#### **Digitax HD**



		MiS210	Mi5250
		Order No. 82400000021100	Order No. 82700000021500
Safe I/O	STO integration	"blade" connector	wired
	Safe Input Pairs	4	4
	Safe Outputs	2	1(+1 used for STO)
	Pulse Outputs	2	2
Encoders	Local Encoders	2	2
	Encoder PSU	1	1
	Encoder external PSU Monitoring	1	1
Network Safety	Safety over EtherCAT (FSoE)	with SI-EtherCAT	on M753
	CIP Safety	on M700/M702	on M750
Motion Safety Functions (instances)	Safe Stop 1	1	1
	Safe Stop 2	1	1
	Safe Operating Stop	4	4
	Safe Brake Control	1	1
	Safely Limited Speed	4	4
	Safe Speed Monitor	4	4
	Safely Limited Acceleration	4	4
	Safe Direction	2	2
	Safely Limited Position	4	4
	Safe Datum	1	1
	Safe Value Transfer	Position, Speed	Position, Speed
	Safe Two-Handed Control	1	1
	Safe Emergency Stop	1	1

# DRIVE OBSESSED

### CONTROL C TECHNIQUES

Control Techniques has been designing and manufacturing the best variable speed drives in the world since 1973.

Our customers reward our commitment to building drives that outperform the market. They trust us to deliver on time every time with our trademark outstanding service.

More than 45 years later, we're still in pursuit of the best motor control, reliability and energy efficiency you can build into a drive. That's what we promise to deliver, today and always.



## **#1 FOR ADVANCED MOTOR AND DRIVE** TECHNOLOGY



#### Nidec Corporation is a global manufacturer of electric motors and drives.

Nidec was set up in 1973. The company made small precision AC motors and had four employees. Today, it's a global corporation that develops, builds and installs cutting-edge drives, motors and control systems in over 70 countries with a workforce of more than 110,000.

You'll find its innovations in thousands of industrial plants, IoT products, home appliances, cars, robotics, mobile phones, haptic devices, medical apparatus and IT equipment all over the world.



Employees



**Group Turnover** 



Countries



Companies

15



#### CONTROL TECHNIQUES. NO ONE KNOWS DRIVES LIKE WE DO.

Our drive obsessive representatives will drive you in the right direction and give you first class support whenever you need it.

For more information, or to find your local drive centre, visit:

www.controltechniques.com www.driveobsessed.com

Connect with us



©2022 Nidec Control Techniques Limited. The information contained in this brochure is for guidance only and does not form part of any contract. The accuracy cannot be guaranteed as Nidec Control Techniques Ltd have an ongoing process of development and reserve the right to change the specification of their products without notice.

Nidec Control Techniques Limited. Registered Office: The Gro, Newtown, Powys SY16 3BE.

Registered in England and Wales. Company Reg. No. 01236886.



P.N.0781-0300-01

